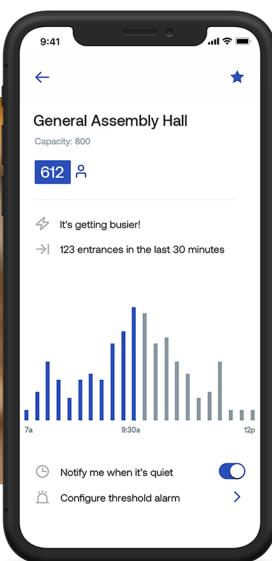


# Places of Worship

Automatically measure attendance at every service, program, class or event





### Benefits & Capabilities

Always know how many people attend your services with people counting technology.



#### **Accurate Reporting**

Density's Dashboard makes it easy to measure attendance for every building, room, or service.



#### **Real-time Data**

See how many people are in your house of worship, right now.



#### **Monitor Occupancy**

Know where people are located in your building in the case of an emergency.



### Why Places of Worship Trust Density

- Protects privacy—not a camera
- Accurate attendance and occupancy counts
- Easily see and share data on any device
- Software that's easy to use, and always up to date
- Easy to install and scale

The first platform for accurately and anonymously tracking people throughout a building

Density offers Places of Worship a scalable solution for measuring attendance. Made possible by Density's proprietary peoplecounting technology, the device is easy to install and collects data on an ongoing basis.

# How Density People Counting Technology Works



#### **Easy Install**

Install the Density Depth Processing Unit (DPU) over an entryway with PoE+ or WiFi and a standard outlet.

#### **Real-Time Monitoring**

Once installed, DPU uses Class 1 infrared lasers and computer vision to monitor entrance and exit events in real time.

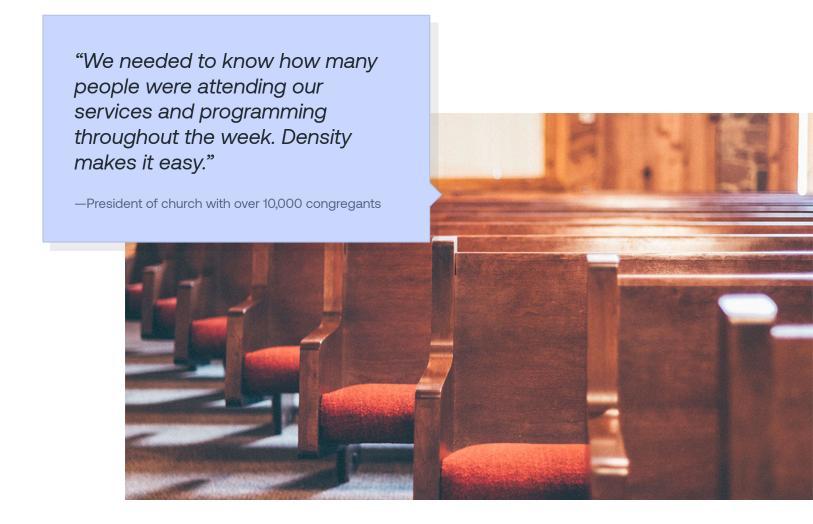
#### **Count Every Person**

Density instantly and accurately identifies human entrances and exits without ever collecting personally identifiable information (PII).

#### **Monitor Attendance Patterns**


Track how many people visit your building and attend each service. Density consolidates the number of entrances and exits for each building and room, making reporting easy.

A rapidly growing New York-based Church worked with Density to measure their increase in attendance and evaluate the success of programming.



## Outcomes with Density

- Analytics and reporting saved staff over 400 hours of manual counting and calculation
- Real-time attendance informed space planning across prayer rooms, libraries and classroom
- Clear data on which services and events were working and which weren't
- Made it easy to track how many members attended services regularly



#### **About Tangible**

For the past 12 years, we have been designing experiences for a variety of clients, ranging from events and public spaces to retail stores and corporate offices. No matter the setting, our goal is to create a memorable and inspiring experience. With Covid-19 disrupting the way we do things on an everyday basis, we are focusing our energy into the small things that can make us feel safe as we return to venues, stores and offices.

We've worked globally with brands such as Adidas, Nike, Google, Facebook, Ralph Lauren, Chanel, and Samsung. Our recent partnership with Density has allowed us to continue to design with a people first mentality.

#### **About Density**

Density is the new occupancy analytics platform. Using proprietary sensors and software, the platform accurately measures foot traffic throughout buildings. Clients use Density to reassure occupants of their safety, their experiences, and evaluate policy effectiveness and planning. Unlike alternatives—which are either invasive or imprecise—Density is both anonymous by design and the industry's most accurate system. Together, Density's customers manage over 100 million square feet of occupancy areas. Density was founded in 2014, with offices in San Francisco, New York City, and Syracuse, New York.



info@tangibleinteraction.com +1 604 484 5524 Interested? Give us a call or email us for more info.